

# **DynoWare**

Type 2825A...

## Software for Data Acquisition and Evaluation

Kistler DynoWare is a universal and easy to use software, which is particularly suitable for force measurements with dynamometers or single and multi-component force sensors.

- Simple operation
- Configuration and control of Kistler measuring instruments via USB, RS-232C or IEEE-488
- Useful signal evaluation and calculation functions
- Simultaneous recording of up to 28 measuring channels
- Realtime visualization of measured curves
- The software is ideal for the acquisition and evaluation of physical measurands

#### Description

For signal analysis, DynoWare offers the technician realtime visualization of the measured curves together with useful calculation and graphics functions. Apart from simple configuration of the most important measuring instruments, this software supports individual documentation of the measurement, along with storage of configuration data and measured data. The signal evaluation also enables compensation of undesirable signal drift due, for example, to undue influence of temperature.

DynoWare supports several A/D cards (PCI/PCMCIA) as well as USB 2.0 of DAQ-System Type 5697A.

#### **Application**

DynoWare is the data acquisition software of choice for cutting force measurement. It supports both stationary and rotary measuring systems from Kistler.

However, DynoWare can also be used for any reaction force measurements or crash measurements with Kistler multicomponent dynamometers. At the same time, the measured data from signal amplifiers of other manufacturers can also be measured and evaluated.



#### Technical Data

#### **Data Acquisition Cards Supported**

## Type 2855A4, PCIM-DAS 1602/16

PC bus: PCI

Number of measuring channels: 8, analog, differential

Resolution: 16 Bit

Measuring range: ±1,25 V; ±2,5 V; ±5 V; ±10 V
Sampling rate: 1 measuring channel active: 100 kS/s

8 measuring channels active: 12,5 kS/s

#### Type 2855A5, PC-CARD-DAS 16/1610

PC bus: PCMCIA, PC-CARD

Number of measuring channels: 8, analog, differential

Resolution: 16 Bit

Measuring range: ±1,25 V; ±2,5 V; ±5 V; ±10 V

Sampling rate: 1 measuring channel active: 100 kS/s

8 measuring channels active: 12,5 kS/s

## Type 5697A: USB DAQ-System

Connection: UBS 2.0

Number of measuring channels: 282, analog, single-ended

Resolution: 16 Bit

Measuring range:  $\pm 0.1 \text{ V}$ ,  $\pm 0.2 \text{ V}$ ,  $\pm 0.5 \text{ V}$ ,  $\pm 1 \text{ V}$ ,  $\pm 2 \text{ V}$ ,  $\pm 5 \text{ V}$ ,  $\pm 10 \text{ V}$ 

Sampling rate: 1 Channel active: 1 MS/s

8 Channels active: 125 kS/s

16 Channels active: 62,5 kS/s

1) Not supported on Windows Vista and Windows 7.

<sup>2)</sup> DynoWare Type 2825A as well as Update Type 2825E allow to control one charge amplifier only. DAQ-System Type 5697 is capable to acquire 28 channels maximum.

Page 1/6



## measure. analyze. innovate.

# Measuring Instrument Control and Configuration via Communication Interfaces

RS-232C

5011Bx2, 5015A..., 5017..., 5018A..., 5019..., 5070A..., 5080A..., 5223..., 5237..., 5238...

IEEE-488

5011Bx1, 5015Ax1xx, 5070Axxxx1

USB 2.0

5018A..., 5080A...

#### Triggering

Analog, digital and by Keyboard

#### **Digital Signal Evaluation**

Within a measuring window

Averaging

Minimum and maximum values

Integral

Determining the signal frequency

Signal smoothing/filtering

Moving mean value

Moving median value

Filters: High pass, low pass, band pass and band stop

Compensation of signal drift

#### **Graphics Functions**

Measured data represented on one or more graphs

Display as y(t) and y(x) graphs

Display of numeric values

Cursor function

Zoom function

## Calculation Functions

Multi-component force-moment calculation

Calculation of radial and tangential forces with rotating cutting force dynamometer Type 9123.../24...

Mathematical functions

#### **Tools**

Voltmeter function

Oscilloscope function

#### Documentation of the Measurement

Each measurement can be individually documented.

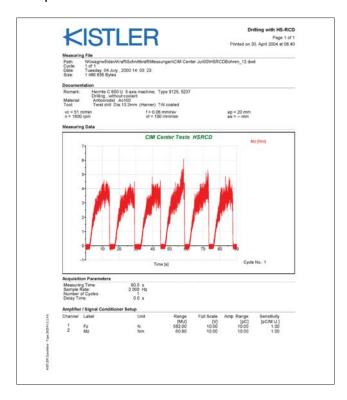
Storage of measurement and configuration data with or without remarks

Export of measured data and ASCII format (.txt) or (.csv) for Excel, DIAdem, LabVIEW, Matlab, etc.

#### Printer

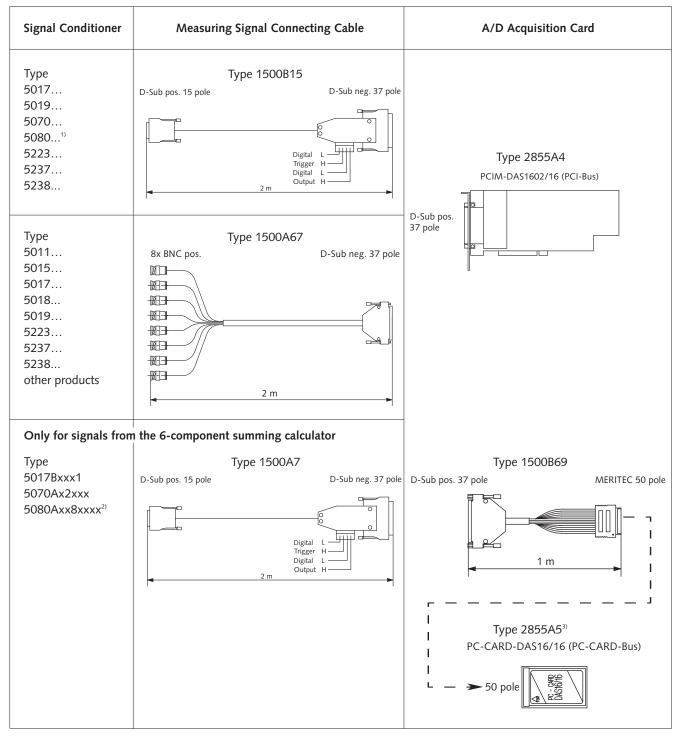
Printing of test records and configuration data is supported by Windows

#### **Example of a Test Record**





### Cable Concept for DynoWare Type 2825A... with A/D Cards Type 2855A4 and Type 2855A5



 $<sup>^{1)} \</sup>text{ Cable Type 1500B15 is used when output signals } F_{x_1+z_1} F_{x_3+z_1} F_{y_1+z_1} F_{y_2+z_1} F_{z_2}, F_{z_3} F_{z_4} have \text{ to be acquired.} \\$ 

 $<sup>^{2)}</sup>$  Cable Type 1500A7 is used when summed signals  $F_{x_r}$   $F_{y_r}$   $F_{z_r}$   $M_{x_r}$   $M_{y_r}$   $M_z$  have to be acquired.

<sup>3)</sup> Windows Vista/Windos 7 does not support PC card DAS 16/16



## Cable Concept for DynoWare Type 2825A... with DAQ-System Typ 5697A

Signal Conditioner	Measuring Signal Connecting Cable	A/D Acquisition Card
Type 5017 5019 5070 5080³) 5223 5237 5238	Type 1700A111A2  D-Sub pos. 15 pole  D-Sub neg. 15 pole	Type 5697A
Type 5011 5015 5017 5018 5019 5223 5237 5238 other products	Type 1700A113A2  8x BNC pos. D-Sub neg. 15 pole	Amount Company    Company

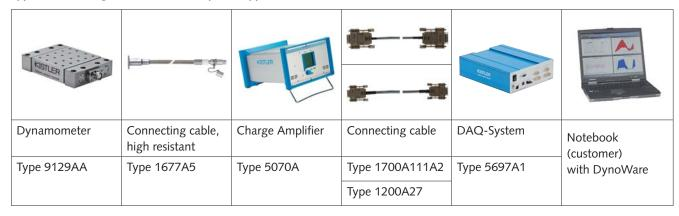
<sup>3)</sup> Cable Type 1700A111A2 can be used in addition with DAQ-System Type 5697A, regardless of summed or output signals being acquired.



### **Interface Cables**

Signal Conditioner	RS-232C Interface Cable (Null Modem)		
Type 5011Bx2 5017 5019 5223	D-Sub pos. 25 pole	Type 1475A3	D-Sub neg. 9 pole
Type 5015 5018 5070 5080 5237 5238	D-Sub pos. 9 pole	Type 1200A27	D-Sub neg. 9 pole

## Typical Measuring Chain with DAQ-System Type 5697A1





#### Requirements for the PC

- Operating System: Windows® NT4.0 (SP4), 2000, XP, Vista, Windows® 7 (32-bit/64-bit versions)
- Pentium PC 500 MHz or higher
- Hard disc: 100 MB free space for data storage and software installation
- Memory: at least 512 MB RAM
- Super VGA monitor, screen resolution set to at least 800x600
- Vacant port (PCI or PC-CARD) for data acquisition board Type 2855A4/2855A5
- USB 2.0 port for DAQ-System Type 5697A
- USB port for USB/RS-232C converter (Type 2867)
- Parallel interface Centronics (LPT1) or USB for license key
- CD-ROM drive
- A color printer is recommended for creating hard copies of graphs
- Acrobat® Reader® for reading the PDF Instruction Manual

<b>Optional Accessories</b>	Туре
<ul> <li>Data acquisition card</li> </ul>	2855A4, PCIM-DAS 1602/16
<ul> <li>Data acquisition card</li> </ul>	2855A5, PC-CARD-DAS 16/16
<ul> <li>DAQ system, USB</li> </ul>	5697A
<ul> <li>Connecting cable</li> </ul>	1500B15
<ul> <li>Connecting cable</li> </ul>	1500A67
<ul> <li>Connecting cable</li> </ul>	1700A111A2
<ul> <li>Connecting cable</li> </ul>	1500B69
<ul> <li>Connecting cable</li> </ul>	1700A113A2
• Interface cable	1200A27
• Interface cable	1475A3
• USB/RS-232C converter	2867

Ordering Key	Type
Scope of Delivery Including Accessories	

## DynoWare Complete Version

2825A-02-1

- Runtime license key for parallel interface
- DynoWare software on CD-ROM
- Instruction manual

#### **DynoWare Complete Version**

2825A-02-2

- Runtime license key for USB interface (HASP)
- DynoWare software on CD-ROM
- Instruction manual

#### **DynoWare Update Version**

2825E-02-0

- DynoWare software on CD-ROM
- Instruction manual

#### **DynoWare Demo Version**

2825D-02-0

• DynoWare software on CD-ROM

#### **DAQ-System for DynoWare**

5697A1

Complete version

- HASP license key
- DynoWare software on CD-ROM, Type 2825A
- USB 2.0 DAQ-box
- USB cable, length 1,8 m
- Universal AC/DC adapter 100 ... 240 V
- Instruction manual

## **DAQ-System for DynoWare**

5697A2

Update version

- DynoWare software on CD-ROM, Type 2825E
- USB 2.0 DAQ-box
- USB cable, length 1,8 m
- Universal AC/DC adapter 100 ... 240 V
- · Instruction manual