DI-788 Data Acquistion System



Accepts Fully Isolated DI-8B Style Plug-In **Amplifiers**

32 Analog Input Channels

Ethernet Interface

14-Bit Resolution

Up to 180KHz Sample **Throughput Rate**



Shown: Rear panel of DI-788

DATAQ Instruments announces model DI-788, a new 32-channel data acquisition system designed specifically to accept DI-8B style modular signal conditioners and based on our Third Generation Ethernet (3GE) communications. The DI-788 is packaged in an enclosure that measures $16.5W \times 18.5D \times 3.5H$ inches (42.9W \times 47D \times 8.9H centimeters) that is suitable for placement on a desktop, or can be mounted in a standard 19-inch rack using optional brackets. It's also the first product from DATAQ Instruments to feature a built-in switching AC power supply, allowing it to be

The DI-788 features 14-bit resolution, programmable gain per channel of 1, 2, 4, and 8, a maximum sample throughput rate up to 180,000 samples per second, and two built-in 16-channel DI-8B module backplanes allowing up to 32 signal-conditioning modules. Measurements include thermocouple, voltage, strain, frequency, process current, RTD, and potentiometric.

powered directly from AC line voltage.

The Ethernet communications interface connects the DI-788 to any local area network (LAN). Direct Internet access is also possible. This patent-pending communication option uses standard CAT-5 cable to yield continuous data acquisition throughput rates up to 180kHz. Multiple DI-785 and/or DI-788 products may be daisy-chained together to form an ad-hoc extended network of autonomous, yet fully synchronous data acquisition stations. Add any DI-720 and/or DI-730 for a complete data acquisition system for almost any measurement. Each station can sample at a different rate (up to 150kHz throughput) and still maintain full synchronization. Station separation can be as far as 100 meters.

Features

Make Industrial Measurements Synchronized Distributed Through DI-8B Plug-in Signal **Conditioning Modules**

Each channel on the DI-788 accommodates one DI-8B module providing a single channel of isolated input protection, amplification, and filtering. DI-8B modules are plugged into a socketed backplane and are secured with a mounting screw. Each DI-788 channel has four screw terminals for signal connections: channel +, channel -, excitation +, and excitation -. These terminals satisfy all transducer inputs and provide sensor excitation if necessary. Access to the DI-8B modules is through a removable top panel.

Convenient Signal Connection

Eight 16-position removable screw terminal blocks allow signal connections to be made easily to the DI-788.

High Sample Throughput Rate

Sample at rates up to 180,000 samples per second throughput (150,000 samples per second per unit when daisy-chained) and as low as 0.01526 samples per second throughput per unit.

High Resolution

14-bit resolution analog to digital conversion provides a responsive instrument capable of registering changes as small as one part in 8,192 ($\pm 0.012\%$ of the full scale measurement range).

Ethernet Data Acquisition

Daisy chain multiple DI-785, DI-788, DI-720, DI-730, and/or DI-722 Ethernet units for a fully synchronous distributed Ethernet data acquisition system.

Buit-In AC Power Supply

The built-in switching AC power supply allows the DI-788 to be powered directly from AC line voltage.

Desktop or Rackmount Configuration

The DI-788 is packaged in an enclosure that measures $16.5W \times 18.5D \times 3.5H$ inches $(41.9W \times 47D \times 8.9H \text{ centimeters})$ that is suitable for placement on a desktop, or can be mounted in a standard 19-inch rack using optional brackets.

Easy to Connect and Use


All instruments connect in seconds to your PC's Ethernet connector using standard CAT-5 cables.

WINDAQ Software Included

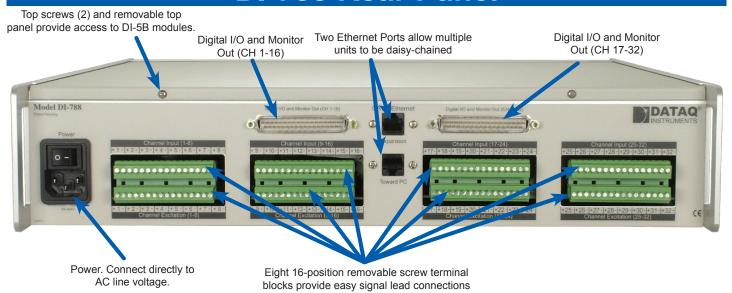
WINDAQ/Lite is free with the purchase of every instrument. WINDAQ/Lite is restricted to a maximum of one channel at 180KHz throughput or two or more channels at 240Hz throughput when recording to disk. Increase record-to-disk rates with WINDAQ/ Pro or WINDAQ/Pro+.

Use WinDao Waveform Browser (free) to review, measure, compare, and analyze the waveform file after it has been recorded by WINDAQ acquisition software.

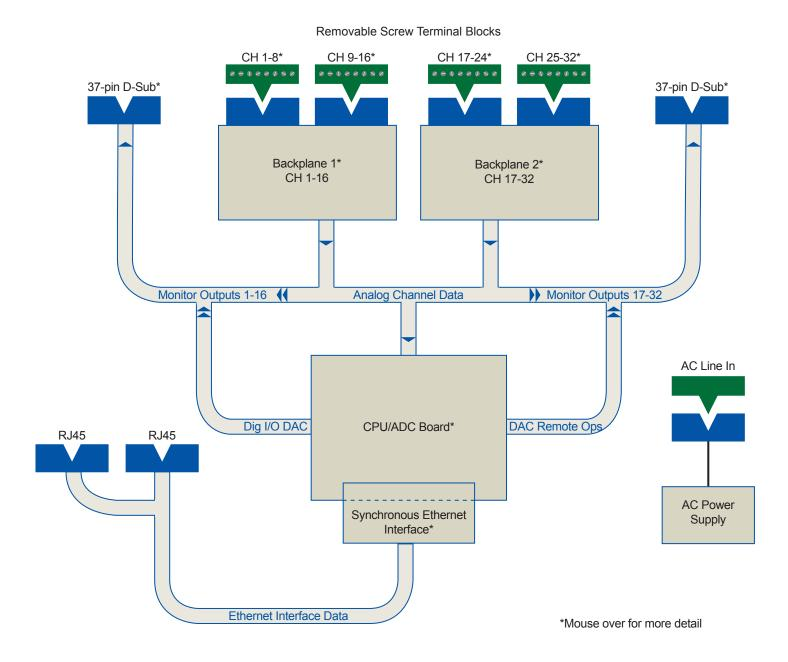
DI-788 Front Panel



DI-788 Rear Panel



DI-788 Block Diagram

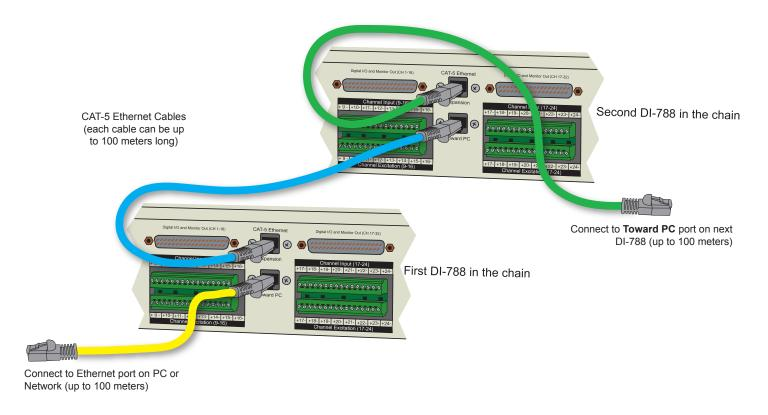


Ethernet Interface Description

Our third generation Ethernet interface* offers a number of advantages over USB and printer port alternatives. Of course, the Ethernet option allows CAT-5 cable lengths up to 100 meters without hubs over a local area network (LAN), as well as access from any location using the Internet with a properly configured network. But Ethernet interfaces also allow multiple DI-785, DI-788, DI-720, and DI-730 products to be connected together for channel expansion. Data acquired across multiple units are acquired synchronously, meaning that samples fall within a definable time window with constant latency. For example, the torque, load and rpm of multiple rolling stations in a rolling mill, each instrumented with a DI-785 product, may be precisely correlated as an aid to maintenance and troubleshooting, and the distance between each station can be as great as 100 meters. Finally, the synchronized and distributed nature of these products with an Ethernet interface is simplified by allowing common CAT-5 cable to be strung between units in a daisy-chain fashion without the need for external hubs or switches or costly custom cables.

Ethernet Connections

Use the following diagram to daisy-chain multiple DI-785, DI-788, DI-720, DI-730, or DI-722 Ethernet products together to an adhoc extended network of autonomous, yet fully synchronous data acquisition stations.



Primary Synchronous Data Acquisition Customers

Primary Customers

Primary customers include:

- Those who need to acquire data from a remote location where it is not practical or economical to leave a computer.
- Users who want a path to easily expand their measurement channels at some future point.
- Customers who need synchronized data acquisition measurements across data acquisition units.
- Troubleshooters/designers who need fine, synchronous measurements to well within millisecond resolution.
- Customers who need fast, synchronized measurements across multiple, distributed data acquisition stations spaced as far as 100 meters between stations.



Typical Applications

Typical application examples include maintenance and troubleshooting applications in: Large web offset and printing press machinery

Hydraulic metalworking presses

Injection moulding machines

Reversing mills

Steel and aluminum rolling mills including:

- · Roughing mills
- · Intermediate mills
- · Finishing mills
- · Cold rolling tandem mills
- Cluster mills
- Temper rolling mills
- Coilers

Paper mills, including:

- Wire processes
- Presses
- Dryers
- · Size presses
- Calendars
- · Reelers
- · Unwinders and slitters

Structural wind/weather audits on large structures:

- · Tall buildings
- Long bridge spans
- Floating platforms like oil rigs
- Extended length vessels like super tankers
- Any size structure that requires a distributed, yet synchronized approach to data acquisition

PLC fine tuning and troubleshooting to detect:

- Electrical sequencing variations and flaws
- Mechanical valve actuation latencies
- Motor timing conflicts
- Hydraulic spikes or drop outs





Typical Measurements

Typical measurements include:

AC/DC drive/motor measurements, including:

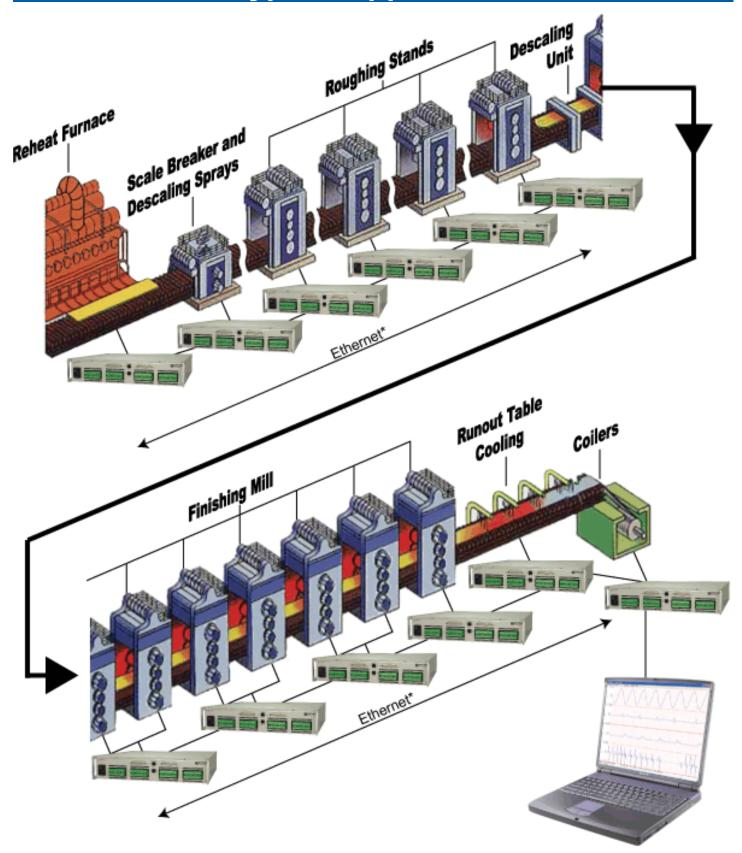
- Speed (armature voltage)
- Speed regulation (tach vs. set point)
- Torque (armature current)
- Acceleration/deceleration times
- IR compensation
- · Load balancing

Mechanical properties measurements, including:

- Load/pressure/stress
- Vibration
- Temperature
- Flow
- Distance/movement
- Tension/compression

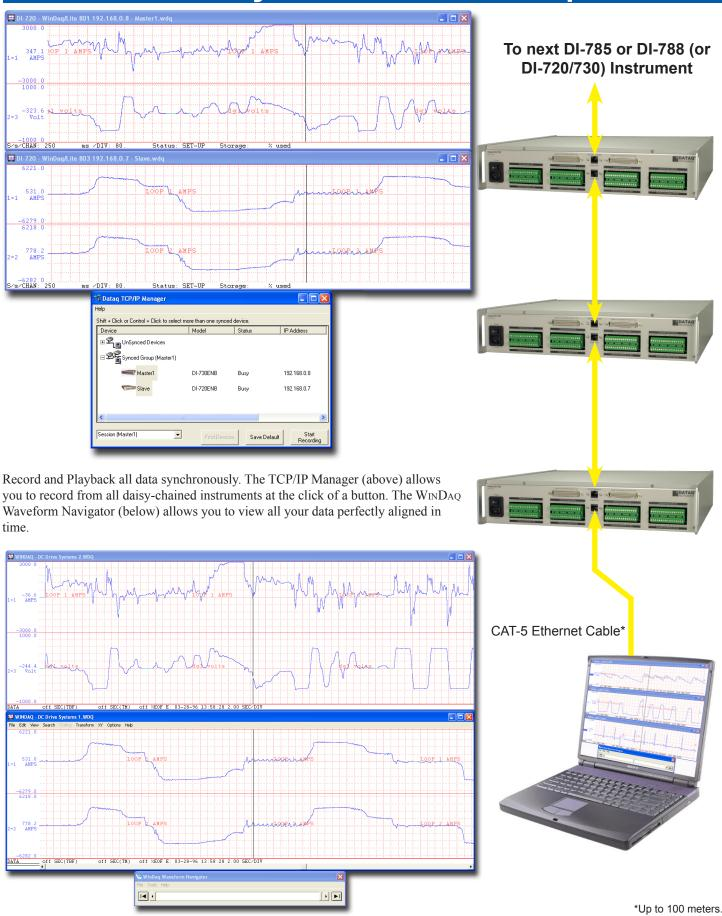


Typical Application



*Each station can be up to 100 meters apart.

Software for Synchronous Data Acquisition



DI-8B Signal Conditioning Module Selection Guide

Each DI-8B module is a single channel, isolated analog input designed for a specific measurement. The modules filter, isolate, amplify, and convert input signals to a high-level analog signal suitable for A/D conversion. Over 50 modules address the full spectrum of industrial measurements.

Key Features

- · Convenient, flexible, mix-and-match approach.
- · Full isolation reduces noise and protects you and your equipment from large, common mode voltages.
- · Small size $1.105" \times 1.65" \times 0.40"$.

Common Specifications

- · 1000V Input-to-Ouput Isolation.
- · 500V Channel-to-Channel Isolation.
- · 240 VAC input protection.
- · 160db common mode rejection.

Voltage Input Modules (3Hz BW)		
MODEL NO.	Input Range	
DI-8B30-01	±10mV	
DI-8B30-02	±50mV	
DI-8B30-03	±100mV	
DI-8B31-01	±1V	
DI-8B31-02	±5V	
DI-8B31-03	±10V	
DI-8B31-07	±20V	
DI-8B31-09	±40V	
DI-8B31-12	±60V	

Current Input Modules (3Hz BW)		
MODEL NO.	Input Range	
DI-8B32-01	4 to 20mA	
DI-8B32-02	0 to 20mA	

Linearized 2- or 3-wire RTD Modules (3Hz BW)			
MODEL NO. Type		Input Range	
DI-8B34-01	100Ω Pt	-100°C to +100°C (-148°F to +212°F)	
DI-8B34-02	100Ω Pt	0°C to +100°C (+32°F to +212°F)	
DI-8B34-03	100Ω Pt	0°C to +200°C (+32°F to +392°F)	
DI-8B34-04	100Ω Pt	0°C to +600°C (+32°F to +1112°F)	

Linearized 4-wire RTD Modules (1kHz BW)			
MODEL NO.	Type	Input Range	
DI-8B35-01	100Ω Pt	-100°C to +100°C (-148°F to +212°F)	
DI-8B35-02	100Ω Pt	0°C to +100°C (+32°F to +212°F)	
DI-8B35-03	100Ω Pt	0°C to +200°C (+32°F to +392°F)	
DI-8B35-04	100Ω Pt	0°C to +600°C (+32°F to +1112°F)	

Potentiometer Input Modules (3Hz BW)		
MODEL NO.	Input Range	
DI-8B36-01	0 to 100Ω	
DI-8B36-02	0 to 500Ω	
DI-8B36-03	0 to 1kΩ	
DI-8B36-04	0 to 10kΩ	

Strain Gage Input Modules				
MODEL NO.	Type	Input Range		
DI-8B38-01	Full	3kHz	±10mV, 3mV/V 100 to 10k	
DI-8B38-02	Full	3kHz	±30mV, 3mV/V 300 to 10k	
DI-8B38-05	Full	3kHz	±20mV, 2mV/V 300 to 10k	
DI-8B38-31	Full	3Hz	±10mV, 3mV/V 100 to 10k	
DI-8B38-32	Full	3Hz	±30mV, 3mV/V 300 to 10k	
DI-8B38-35	Full	3Hz	±20mV, 2mV/V 300 to 10k	

Voltage Input Modules (1kHz BW)		
MODEL NO.	Input Range	
DI-8B40-01	±10mV	
DI-8B40-02	±50mV	
DI-8B40-03	±100mV	
DI-8B41-01	±1V	
DI-8B41-02	±5V	
DI-8B41-03	±10V	
DI-8B41-07	±20V	
DI-8B41-09	±40V	
DI-8B41-12	±60V	

Current Input Modules (3Hz BW)			
MODEL NO. Input Range			
DI-8B42-01	4 to 20mA		
DI-8B42-02	4 to 20mA		

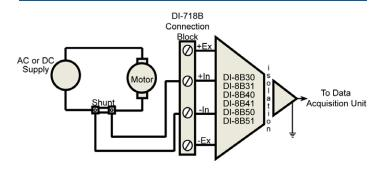
Frequency Input Modules (3Hz BW)		
MODEL NO.	Input Range	
DI-8B45-01	0 to 500Hz	
DI-8B45-02	0 to 1kHz	
DI-8B45-03	0 to 3kHz	
DI-8B45-04	0 to 5kHz	
DI-8B45-05	0 to 10kHz	
DI-8B45-06	0 to 25kHz	
DI-8B45-07	0 to 50kHz	
DI-8B45-08	0 to 100kHz	

Linearized Thermocouple Input Modules (3Hz BW)		
MODEL NO.	Type	Input Range
DI-8B47J-01	J	0°C to +760°C (+32°F to +1400°F)
DI-8B47J-02	J	-100°C to +300°C (-148°F to +572°F)
DI-8B47J-03	J	0°C to +500°C (+32°F to +932°F)
DI-8B47J-12	J	-100°C to +760°C (-148°F to +1400°F)
DI-8B47K-04	K	0°C to +1000°C (+32°F to +1832°F)
DI-8B47K-05	K	0°C to +500°C (+32°F to +932°F)
DI-8B47K-13	K	-100°C to +1350°C (-148°F to +2462°F)
DI-8B47K-14	K	0°C to +1200°C (+32°F to +2192°F)
DI-8B47T-06	T	-100°C to +400°C (-148°F to +752°F)
DI-8B47T-07	T	0°C to +200°C (+32°F to +392°F)

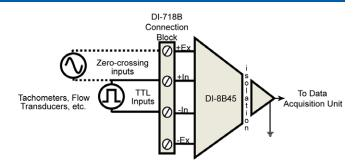
Voltage Input Modules (20kHz BW)		
MODEL NO.	Input Range	
DI-8B50-01	±20mV	
DI-8B50-02	±50mV	
DI-8B50-03	±100mV	
DI-8B51-01	±1V	
DI-8B51-02	±5V	
DI-8B51-03	±10V	
DI-8B51-07	±20V	
DI-8B51-09	±40V	
DI-8B51-12	±60V	

DI-8B Signal Conditioning Module Applications

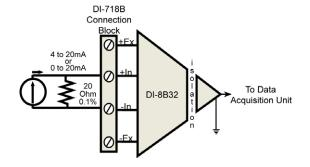
AC or DC Current Shunt



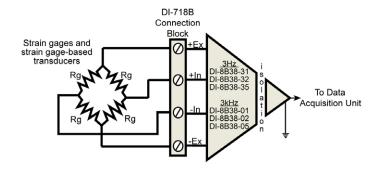
Frequency



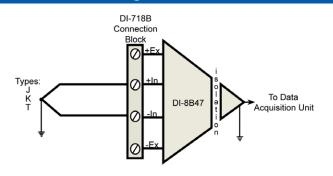
Process Current



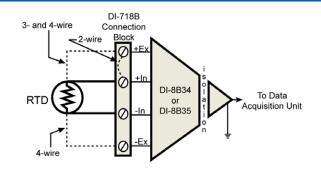
Full-Bridge Strain Gage



Floating Grounded TC



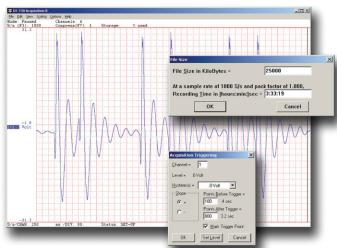
RTD

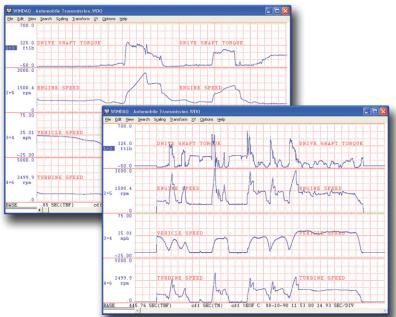


WINDAQ...The Most Widely Used Turnkey Test Instrumentation Software

Record...

Record analog channel data using WinDaQ's continuous recording mode, or its triggered mode with selectable trigger level, slope, and pre- and post-trigger times. WinDaQ automatically time- and date-stamps, then streams acquired data and your commented event markers to disk—acquire as much data as you need. At the same time, WinDaQ reveals on your monitor a real time graphical display of any or all channels, so you can easily chart your progress, identify critical events, and plan your next action. No other product gives you WinDaQ's power, speed, and flexibility. That's why it's the most widely used turnkey software package for PC-based test instrumentation.



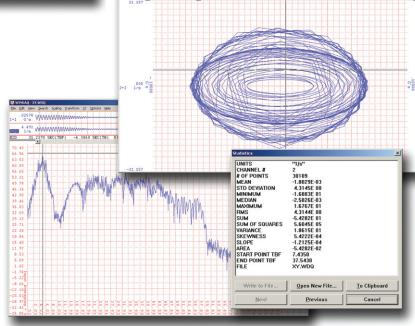


Review...

Use the Windaq Waveform Browser to review, compare, qualify, and export recorded waveform data in ways you've never seen on a PC. Compress an entire session's recording to one screen width for a bird's eye view, then expand around an area of interest for a closer look. Use cursors to precisely measure amplitudes and timing. Move to any event marker in the file with the click of a mouse button. Then access Winday's wealth of analysis tools to gain further insight. And you can do it all immediately, without the burden of programming.

and Analyze the Results.

Waveform interpretation is easy with our built-in analysis functions. Apply frequency and filtering analysis with the WINDAQ Waveform Browser's FFT and DFT functions. Or analyze any range of waveform data with its statistics function. Use X-Y plotting to examine the relationships of one channel to another. You'll gain insights you never thought possible. Advanced CODAS allows additional software analysis functions such as waveform integration, differentiation, arithmetic operations, peak detection, and more. Then export waveform graphics or data to any other application.



^{*} Source: Test & Measurement World Market Insight Study, PC-based Test Instrumentation, May 1998

DI-788 Specifications

Analog Inputs

Number of Channels: 32 configured for DI-8B modules

Channel Configuration: Defined by DI-8B module

Measurement Range: Defined by DI-8B module

 $\textbf{Measurement Accuracy:} \quad \pm 0.25\% \text{ of full scale range}, \pm 100 \ \mu V$

Resolution: 1 part in 16,384 (14-bit)
Input Impedance: Defined by DI-8B module
Input offset voltage: Defined by DI-8B module

Channel-to-channel crosstalk: -75db @ 100 kHz sample throughput rate

Offset temperature coefficient: ±10 PPM/°C, plus DI-8B module
Analog Frequency Response: Defined by DI-8B module
Digital filtering: Peak, Valley, Average

CJC Error: ±1.5°C plus signal conditioning module (10-

min. warm-up; still air; 2-amp max current draw for backplane; average IOS mode).

Gain: 1, 2, 4, 8 (software selectable per channel)

Isolation (via Signal Conditioning Modules)

Input-to-Output: 1000V **Channel-to-Channel:** 500V

A/D Characteristics

Type: Successive approximation

Resolution: 14-bit
Sample Rate Timing Accuracy: 50 PPM
Sample Rate Timing Resolution: 62.5 ns
Integral Linearity Error: ±1LSB
Minimum Conversion Time: 4 microseconds

Calibration

Calibration cycle: One year

Digital I/O

Bits: 8 inputs and 8 outputs

Input voltage levels: Min. required "1" 2V; Max allowed "0"

0.8V

Connections: Two 37-pin D-sub male

Scanning Characteristics

Max. throughput sample rate: Single Unit: 180,000 Hz

Multiple Units (daisy-chained): 150,000 Hz

per unit

Min. throughput sample rate: 0.01526 Hz
Max. scan list size: 34 entries
Sample buffer size: 2kb

Ethernet Interface (optional Ethernet to USB converter available)

Type: 10/100Base-T

Connectors: RJ-45 (Two: Primary and Expansion)

Protocol: TCP/IP

Server Type: DHCP or Fixed IP

Cross-unit synchronization: Via secondary Ethernet port (RJ-45)

Rear Panel I/O Connections

Power Cable: Standard receptacle
Digital I/O and Monitor Out: 37 pin D sub (2)

Signal I/O: Removable Phoenix-type screw terminals (8)

General

Front Panel Indicators: Power LED and Active LED

Certification: CE (non-daisy chained, 3m CAT-5 cable)

Rear Panel Controls: AC Power Switch

Internal I/O Connections: DI-8B module inputs (32)

Operating Temperature: 0°C to 50°C **Storage Temperature:** -55°C to 125°C

Dimensions: $16.5W \times 18.5D \times 3.5H$ in.

41.9W × 47.0D × 8.9H cm.

Weight with no modules: 11 lbs. (5Kg)
Weight with 32 DI-5B modules: 12 lbs. (5.44Kg)

Power Characteristics

Type: AC Line

Voltage Range: 88 to 264 VAC rms

Current Range: 1.3A @ 115VAC; 0.8A @ 230 VAC

Frequency Range: 47 to 63 Hz

Ordering Guide			
Description	Order No.	Description	Order No.
DI-788 32-channel DI-8B module industrial data acquisition system.	DI-788	USB to Ethernet Converter Converter that allows you to connect your DI-788 to a USB port. Manufacturer varies. Adds an external	101014-EA
Rack Mounting Kit Optional 19-inch rack mounting kit.	RMK-500	network card to your PC through the USB port.	



DATAQ Instruments, Inc. 241 Springside Drive Akron, Ohio 44333 Phone: 330-668-1444 Fax: 330-666-5434

Data Acquisition Product Links

(click on text to jump to page)

Data Acquisition | Data Logger | Chart Recorder | Thermocouple | Oscilloscope